# DB Corp Ltd. Investor Presentation

हिट्य सराध बेस्ट ऑफ लक... टीम इंडिया

February 2016



TO BE THE LARGEST AND MOST ADMIRED MEDIA BRAND ENABLING SOCIO-ECONOMIC CHANGE

### Disclaimer

Some of the statements made in this presentation are forward-looking statements and are based on the current beliefs, assumptions, expectations, estimates, objectives and projections of the directors and management of Dainik Bhaskar Group (DB Corp Ltd.) about its business and the industry and markets in which it operates.

These forward-looking statements include, without limitation, statements relating to revenues and earnings.

These statements are not guarantees of future performance and are subject to risks, uncertainties and other factors, some of which are beyond the control of the Company and are difficult to predict. Consequently, actual results could differ materially from those expressed or forecast in the forward-looking statements as a result of, among other factors, changes in economic and market conditions, changes in the regulatory environment and other business and operational risks. DB Corp Ltd. does not undertake to update these forward-looking statements to reflect events or circumstances that may arise after publication.

INNOVATIVE & ENTREPRENEURIAL

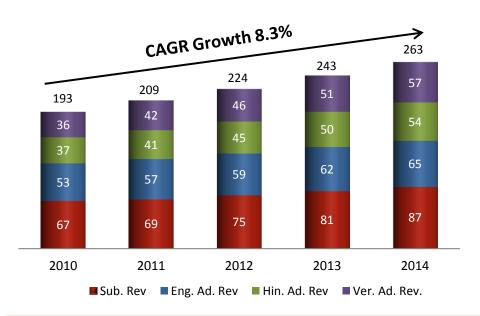
**INNOVATIVE PRODUCTS & PROCESSES** 

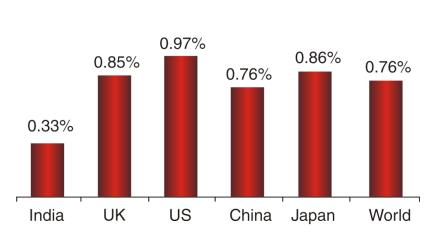


### **Indian Media Sector**

**Print Industry Revenues (Rs bn)** 

Media Spend as % of GDP





- M&E industry size was Rs 1026 bn in 2014, which grew by 11.7% over 2013. Expected CAGR growth is 13.9% till 2019.
- Indian Ad spend is expected to grow at a CAGR of 14.5% till 2019.
- Print Media Ad pie continues to hold largest % of overall Ad pie at 43% and is expected to maintain lead with expected CAGR growth of 10 % till 2019, for Regional Print.

Source: FICCI-KPMG Report 2015

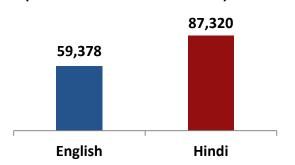
Source: Worldwide Media & Mktg. Forecasts, Group M, Summer 2011

## REGIONAL PRINT GROWING FASTER WITH INCREASING LITERACY LEVEL

### Can Read Population (in '000)

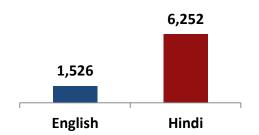
### Newspaper Reach (in '000)

(Growth From 2007 - 2012)

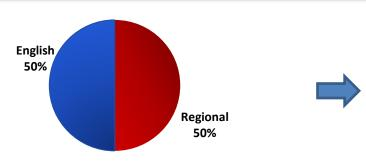


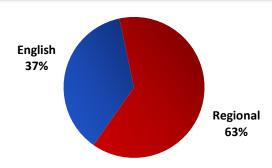
2005: Rs 69 bn

(Growth From 2007 - 2012)



### Indian Language gaining share of ad-pie





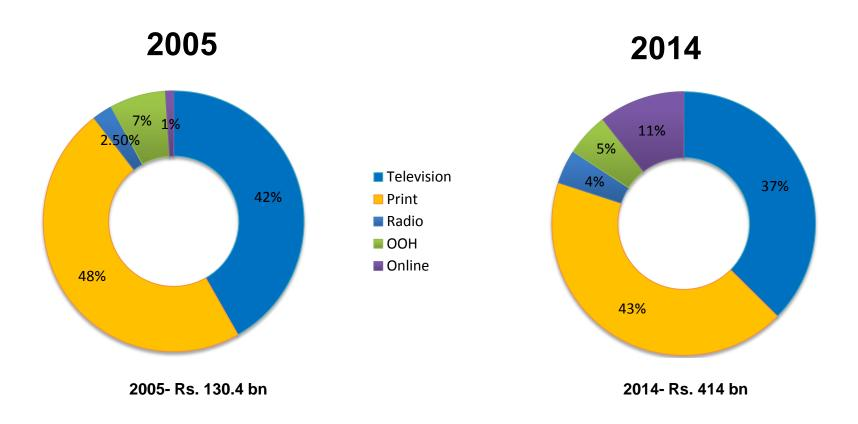
2014 : Rs 176 bn

Source: FICCI KPMG Report 2015

Source: IRS Q4 '12



### PRINT MAINTAINS LARGEST Ad-PIE - REGIONAL PRINT WITNESS **HIGHER GROWTH**



Source: FICCI KPMG Report 2015













# A LEADING MEDIA COMPANY OF INDIA MAJOR BUSINESS BRANDS

Around 44.2 MN Total Readership &19.8 MN Daily readers in India's fastest growing markets



**Hindi Newspaper** 

12 States, 40 Editions



**Gujarati Newspaper** 

2 States, 7 Editions



**Marathi Newspaper** 

1 State, 7 Editions



**FM Radio Network** 

7 States, 17 Stations



**Digital & Mobile** 

Digital & Mobile Service



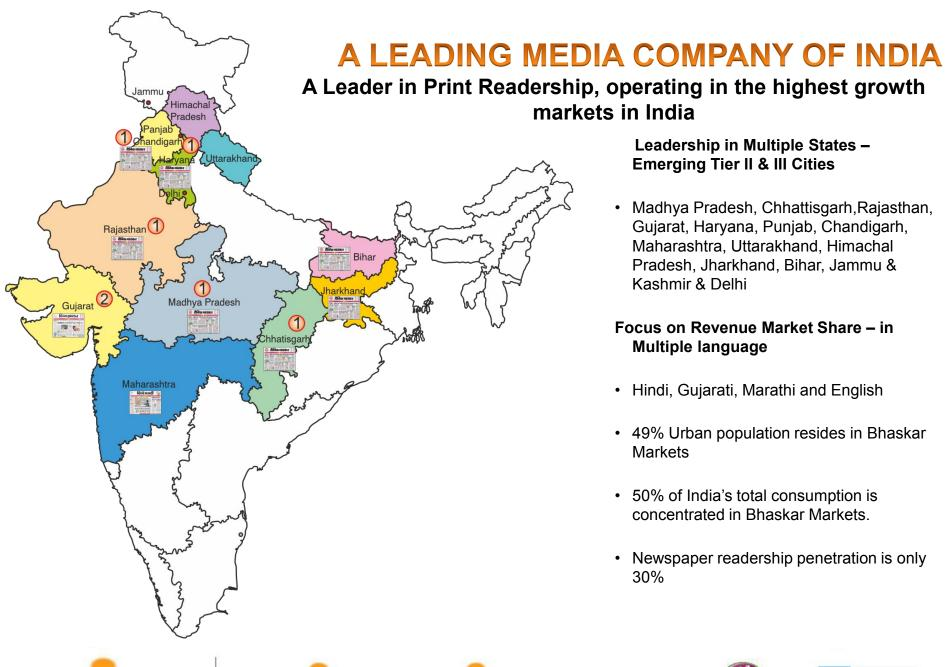












### Leadership in Multiple States -**Emerging Tier II & III Cities**

· Madhya Pradesh, Chhattisgarh, Rajasthan, Gujarat, Haryana, Punjab, Chandigarh, Maharashtra, Uttarakhand, Himachal Pradesh, Jharkhand, Bihar, Jammu & Kashmir & Delhi

### Focus on Revenue Market Share - in Multiple language

- Hindi, Gujarati, Marathi and English
- 49% Urban population resides in Bhaskar Markets
- 50% of India's total consumption is concentrated in Bhaskar Markets.
- Newspaper readership penetration is only 30%



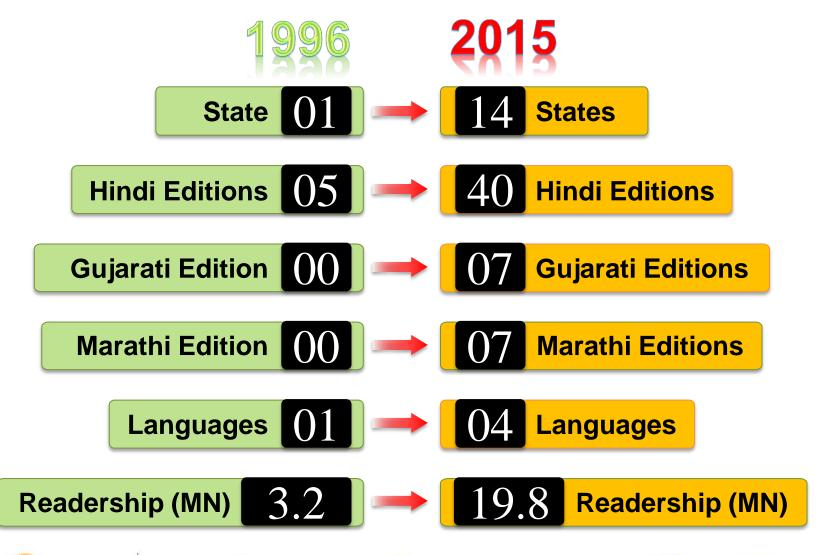








### CONSISTENT TRACK RECORD OF GROWTH







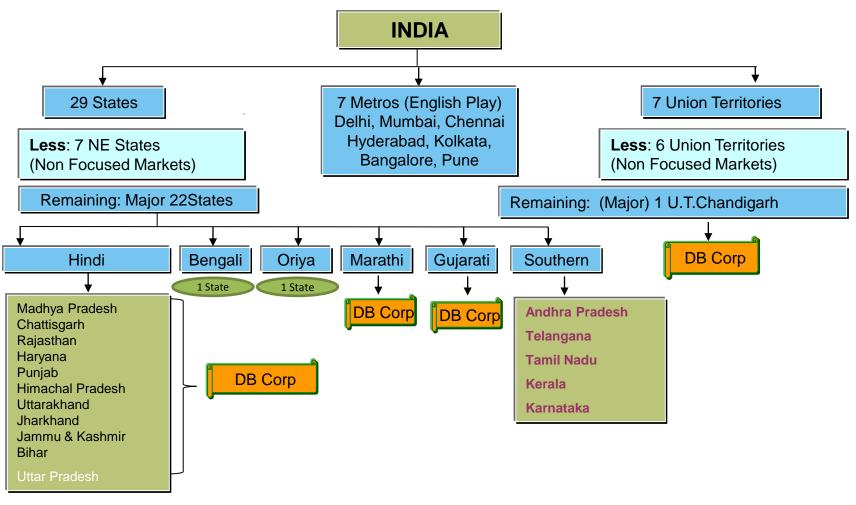








### STRATEGIC FOOTPRINT IN INDIA



Source: Indian Govt Web site







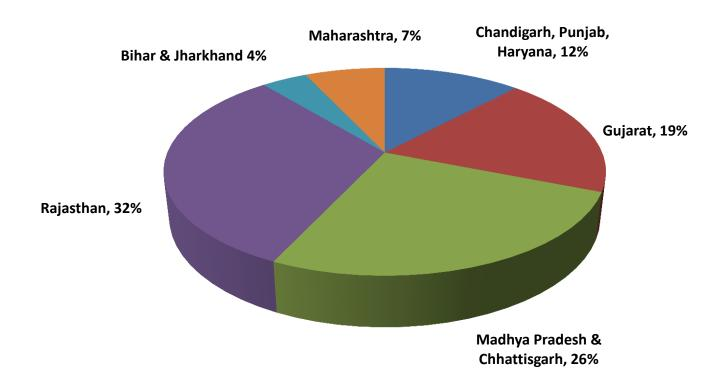






### **DIVERSE SUSTAINABLE BUSINESS MODEL**

### EVEN DISTRIBUTION OF OUR 19.8 MN AVERAGE DAILY READERS Readership – IRS12 Q4













### **CURRENT FOCUS**

#### **CIRCULATION DRIVE**

- World Association of Newspaper (WAN IFRA) ranked DBCL as World's 4<sup>th</sup> Largest Newspaper and also India's largest newspaper.
- Dominant & leading player in Madhya Pradesh, Chhattisgarh, Haryana, Urban Rajasthan, major markets of Gujarat and Punjab. Our focus is to further improve our lead
- Rural Rajasthan, Rural Punjab and overall turnaround of Gujarat is current focus area
- Post experiencing huge success & acceptance of the product in already launched cities, focus on gradual expansion of 'Divya Marathi' into rural Maharashtra
- Strengthen Jharkhand and Bihar with other Bihar city Bhagalpur, Gaya and Muzaffarpur launches to further strengthen overall offering of the combined Bihar and Jharkhand market
- Best contents and enriched product has created strong bond with the readers, due to which
  despite of increase in cover prices our copies have increased in our legacy markets.

#### **AD SALES**

- Sale of all our States, independently, in national market to improve the yield and establish sales on merit
- Overall yield improvements across all our markets













### **CURRENT FOCUS...**

### **EDITORIAL**

- Monday "No Negative Monday" initiative first such experiment in Indian Journalism
- Sunday Jacket Content Concept
- City Bhaskar For youth and women readership
- New National Editorial Structure to focus on development of rural editions
- Tie up with renowned publications like TIME Magazine, Harvard Business Review, New York Times, etc. for providing world class global content.
- High quality reviews and opinion-led articles contributed by eminent authors and journalists

### STRONG BRAND FOCUS

- Dainik Bhaskar has embarked on a Brand Building exercise. To continually add value to its TG, we have identified the four core brand values- Trendsetter, Result Orientation, Analytical and Connected.
- To establish the new Brand tag line and the Brand promise, we are currently working on a Brand Campaign which has been launched recently.











# SUSTAINED & RELENTLESS FOCUS ON NON- PRINT MEDIA STRATEGY.......

















### **GROWTH OPPORTUNITIES - RADIO**

- Launched in 2006, now operates from 17 stations in 7 states, namely Madhya Pradesh, Chhattisgarh, Punjab, Gujarat, Rajasthan, Chandigarh, Maharashtra
- Leading radio station in majority of 17 markets.
- Our Radio Business has achieved EBITDA breakeven in record 2.5 years time, from the time of operations of all 17 stations.
- Strong Advertisement revenue of Rs. 323 million with growth of 26% for the Q3 FY16 on YOY Basis.
- Achieved EBIDTA of Rs. 144 million and PAT of Rs. 78 million for the Q3 FY16.
- Acquired 14 frequencies successfully in the Phase III auctions, consolidating its presence in line with strategy to be the market leader in 'Unmetro' geographies where DBCL has a significant print media footprint
- Allowance of News Content will put us in beneficial position due to already developed infrastructure and synergy with the print medium.















### DB DIGITAL GROWTH OPPORTUNITIES - DIGITAL MEDIA

- Our online presence is in Hindi, Gujarati and Marathi, which account for around 70% of India's regional language audience - as well as in English.
- DBCL web properties continue to expand its readership base and with growing page views and unique visitors, dainikbhaskar.com continue to dominate Hindi digital space while Divya Bhaskar leading the Gujarati genre.
- www.dainikbhaskar.com continues to be the #1 Hindi news site, as well as #1 website in Hindi on the Internet
- www.divyabhaskar.com is the #1 Gujarati news site, as well as the #1 website in Gujarati on Internet.
- Our Revenue growth is impressive 34% in Q3 FY16 YOY to Rs. 123 mn. from Rs. 92 mn. of last year.
- DB Digital maintains its growth focus through events, brand activation campaigns and new adaptations for better user experience















### DB DIGITAL GROWTH OPPORTUNITIES - DIGITAL MEDIA...

- DBCL other web properties being Bollywoodbhaskar.com, Dainikbhaskar.com/UP, Moneybhaskar.com, Fashion101.in, Jeevanmantra.in and DBCric.com.
- DBCL is among the few independent digital media organization in country with editorial force of 250 people and total strength of 400+, operating with independent infrastructure, content and sales team.

### **Mobile Strategy:**

- DBCL is fully in place with its mobile strategy aiming to be 'One-stop destination', we believe mobile app and increasing numbers of smart phone owners will fuel growth of digital business for us.
- Launched Money Bhaskar app, the first Multi-lingual Business app in India on iOS and android platform. Within two months of inception, the app has attained 9th position in android app store in the business news category.
- DBCL app downloads for Dainik Bhaskar and Divya Bhaskar are over 5.9mn.













### CONSOLIDATED FINANCIAL HIGHLIGHTS

- Robust Growth in Profits
- Strong Focus on ROCE & RONW
- Low Debt Exposure, High Net worth & Strong Balance Sheet







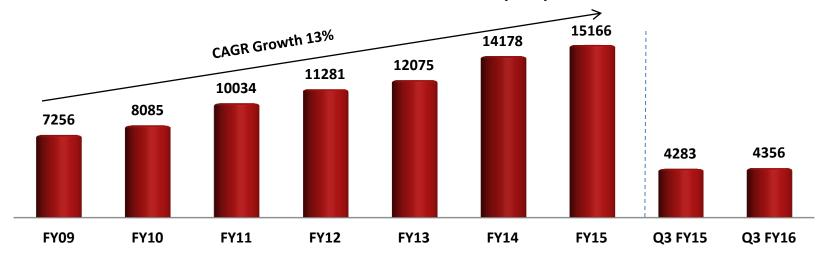




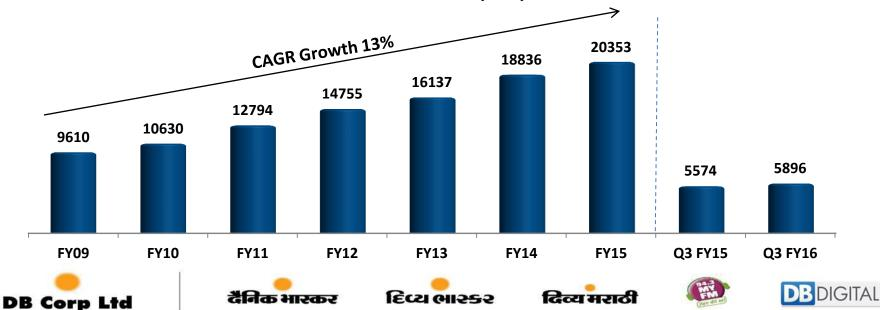


### **ROBUST ADVERTISMENT & REVENUE GROWTH**

### **Advertisement Revenue (Mn)**

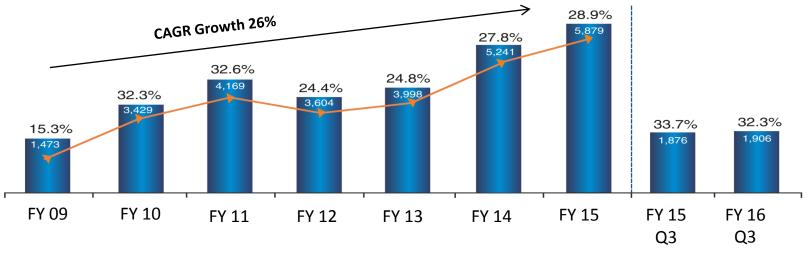


### **Total Revenue (Mn)**

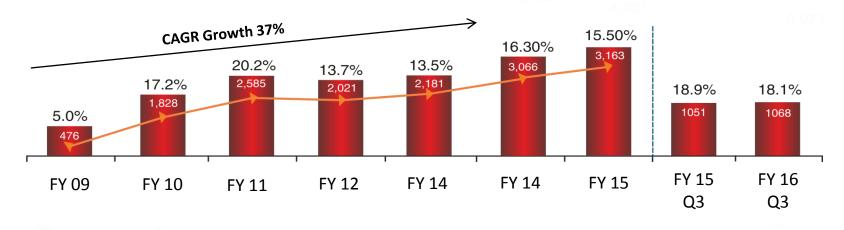


### PROPELLING OVERALL MARGIN EXPANSION

### **EBITDA Growth & its Margin (INR MN)**



### PAT Growth & its Margin (INR MN)











### HEALTHY OPERATING PROFIT IN OUR MATURE MARKET

Rs MN

Particulars	Annual (FY 14-15)			Q3 (FY14-15)			Q3 (FY15-16)			YTD Dec (FY15-16)		
	Matured	Emerging Business	DBCL	Matured	Emerging Business	DBCL	Matured	Emerging Business	DBCL	Matured	Emerging Business	DBCL
Topline	16417	2666	20347	4937	635	5573	5321	569	5891	14120	1406	15525
EBIDTA(Before pre-opex)	5804	(277)	5888	1866	10	1876	1911	5	1916	4627	(187)	4440
EBIDTA(After pre-opex)	5804	(280)	5885	1866	10	1876	1911	2	1913	4627	(241)	4386
EBIDTA %	35.4%	(10.5%)	28.9%	37.8%	1.6%	33.7%	35.9%	-	32.5%	32.8%	(17.2%)	28.2%

Emerging Business - Editions below 4 years of age also includes Mobile App & E-Real estate website business











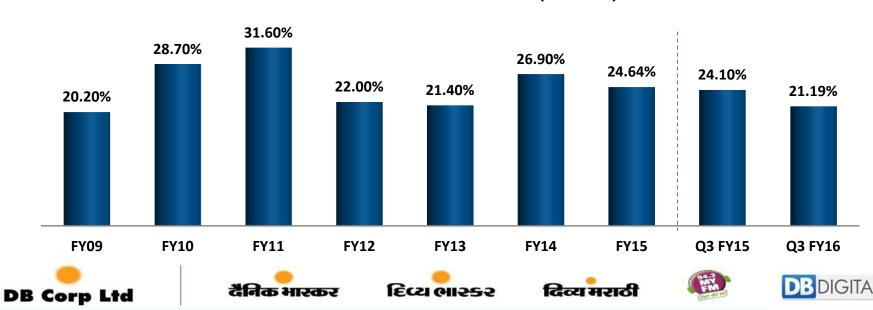


### **STRONG FOCUS ON ROCE & RONW**

### Return on Capital Employed (ROCE)



### **Return on Net Worth (RONW)**



### **FINANCIAL SUMMARY**

		Year	Ended	Quarter Ended			
Particulars (INR million)	12-Mar	13-Mar	14-Mar	15-Mar	Q3 FY15	Q3 FY16	Growth %
Advertising Income	11281	12075	14178	15166	4283	4356	1.7%
Circulation Revenue	2422	2823	3235	3755	969	1141	17.7%
Total Income	14755	16137	18836	20353	5574	5896	5.8%
Newsprint	(5070)	(5446)	(6323)	(6479)	(1685)	(1663)	(1.3%)
Other Operating Expenditure	(6071)	(6693)	(7272)	(7959)	(2014)	(2327)	15.6%
Total Expenditure	(11151)	(12138)	(13595)	(14474)	(3699)	(3991)	7.90%
EBITDA	3604	3998	5241	5879	1876	1906	1.60%
EBITDA Margin	24.40%	24.80%	27.80%	28.89%	33.65%	32.32%	
Net Profit	2021	2181	3066	3163	1051	1068	1.60%
Net Worth	9177	10214	11405	12836	13126	14428	
Secured Long Term Gross Loan	1328	1098	969	758	892	669	
Cash & Bank Balance	1896	1279	1135	1782	1835	841	
Secured Working Capital Loan	577	299	362	477	299	667	
Total Secured Gross Debt	1905	1396	1331	1235	1191	1336	
Net Block (Fixed)	8224	8383	8526	8203	8280	9500	
ROCE	26.70%	28.10%	34.50%	34.50%	33.60%	30.60%	
RONW	22.00%	21.40%	26.90%	24.64%	24.10%	21.19%	













### **BOARD OF DIRECTORS**

Ramesh Chandra Agarwal	<ul> <li>Chairman - 44 years of experience</li> <li>Served as Chairman of FICCI of the MP region</li> </ul>
Sudhir Agarwal	<ul> <li>Managing Director of DBCL</li> <li>27 years of experience in the publishing and newspaper business</li> </ul>
Girish Agarwaal	<ul> <li>19 years of experience. Won the E&amp;Y 'Young Entrepreneur of the Year 2006 ' Award</li> <li>distinction of being the youngest chairman of Indian Newspaper Society for MP region</li> </ul>
Pawan Agarwal	<ul> <li>13 years of experience in the publishing business</li> <li>Heads entire Production, IT and Technology for DBCL</li> </ul>
Piyush Pandey*	Executive Chairman of Ogilvy & Mather Pvt. Limited, India
Kailash Chandra Chowdhary*	<ul> <li>Previously the Chairman &amp; Executive Director at Central Bank of India and Chairman &amp; Managing Director of Vijaya Bank</li> </ul>
Harish Bijoor*	<ul> <li>A member of the planning group sub-committee of the Union Planning Commission of India</li> </ul>
Ashwani Kumar Singhal*	■ Vice-President of BIR Brussels, the International Authority in Non- Ferrous Metals

\* denotes Independent Directors.



TO BE THE LARGEST AND MOST ADMIRED MEDIA BRAND ENABLING SOCIO-ECONOMIC CHANGE



दैनिक भारकर <sub>समूह</sub>

### TO BE THE LARGEST AND MOST ADMIRED MEDIA BRAND ENABLING SOCIO-ECONOMIC CHANGE